Light Wastewater Pump Type ABS MF 154-804

Compact submersible pumps with large solids passage for the reliable and effective dewatering of buildings and sites.

Applications

MF submersible pumps have been designed to cover a wide range of internal and external dewatering applications.

- Filling and emptying of containers to the drainage of flooded cellars and removal of rainwater.
- Suitable for use in septic tanks and pumping effluent from locations below the backwash level in accordance with EN 12056.
- For locations such as building sites, the MF 354, MF 504 & MF 804 are available in a VO version, featuring a protective screen, elbow and hose coupling.
- The vortex hydraulics are particularly suitable for the pumping of fluids containing gaseous or abrasive particles.
- The compact shape of the MF, fittings for easy mounting, and small sump requirements ensure a quick and cost-effective installation of the pump.
- Maximum allowable temperature is 40 °C, or short term up to 60 °C (max. 5 minutes).

Construction

The water-tight, fully flood-proof cast iron motor and the hydraulics section comprise a compact, robust, unit construction.

Motor

Three-phase 400 V and single-phase 220-240 V, 50 Hz, 2-pole (2900 r/min) motors. Insulation class F; protection type IP68.

Bearings

The stainless steel rotor shaft is supported in lubricated-for-life ball bearings.

Shaft sealing

Between motor and hydraulic section by means of a high quality mechanical seal of carbon / silicon carbide on MF 154-334 and silicon carbide on MF 354-804. Seal at motor side is an oil-lubricated lip seal. Both are independent of direction of rotation and resistant to temperature shock.

Temperature monitoring

TCS (Thermo-Control-System) with thermal sensors in the stator to switch off the pump in the case of overheating and switch on automatically after cooling down.

Hydraulic section with vortex impeller

Free solids passage 20 mm (MF 154), 30 mm (MF 324 & 334), 40 mm (MF 354, 404, 504, 804) and 60 mm (MF 565 & 665).



Features

- □ Simple, cost-effective, pump installation.
- Vortex hydraulics for blockage-free pumping in critical applications.
- □ Free-standing on legs or pedestal mounted.
- \square Discharge connections G 1¼"-G 2" internal thread and DN 65 flange.
- D Mechanical and lip seals on rotor shaft.
- Thermal sensors to protect motor against overheating.
- □ KS version with float switch for automatic level control.
- EasyFit plug-in cable connection.
- □ Single-phase fitted with Schuko plug; three-phase with CEE plug.

Materials

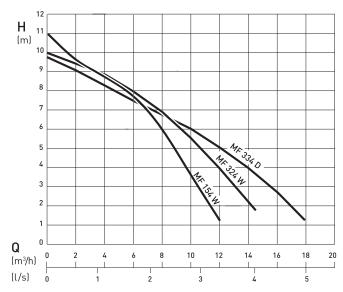
Description	Material
Upper Lid	Stainless steel 1.4301 (AISI 304)
Motor Housing	Cast iron EN-GJL-250
Rotor Shaft	Stainless steel 1.4021 (AISI 420)
Volute	Cast iron EN-GJL-250
Impeller	Polyamide
Cable	Neoprene
Fasteners	Stainless steel 1.4401 (AISI 316)

Technical Data

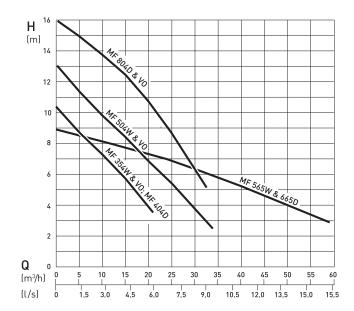
MF	154 W	324 W	334 D	354 W	404 D	504 W
Discharge connection*	G 1½"-1¼"	G 11/2"-11/4"	G 1½"-1¼"	G 2"	G 2"	G 2"
Motor power (kW)** P_1 P_2	0.65 0.42	0.83 0.54	0.83 0.56	1.10 0.70	1.14 0.80	2.05 1.45
Speed (r/min)	2900	2900	2900	2900	2900	2900
Rated voltage (V)	220-240 1~	220-240 1~	400 3~	220-240 1~	400 3~	220-240 1~
Rated current (A)	2.8	3.6	1.4	4.8	2.0	9.0
Cable type (H07RN-F)	F3G1.0	F3G1.0	F4G1.0	F3G1.0	F4G1.0	F3G1.0
Cable length (m)***	3, 10, 20, 30	3, 10, 20, 30	3, 10, 20, 30	3, 10, 20, 30	3, 10, 20, 30	3, 10, 20, 30
Weight (kg)	8.5	8.5	8.9	14.0	14.0	17.0
Solids size (mm)	20	30	30	40	40	40
MF	565 W	665 D	804 D	VO 354 W	VO 504 W	VO 804 D
Discharge connection*	DN 65	DN 65	G 2"	G 2"- C	G 2"- C	G 2"- C
Motor power (kW)** P_1 P_2	2.6 1.8	2.6 2.0	2.40 1.80	1.10 0.70	2.05 1.45	2.40 1.80
Speed (r/min)	2900	2900	2900	2900	2900	2900
Rated voltage (V)	220-240 1~	400 3~	400 3~	220-240 1~	220-240 1~	400 3~
Rated current (A)	11.6	4.6	4.1	4.8	9.0	4.1
Cable type (H07RN-F)	F3G1.0	F4G1.0	F4G1.0	F3G1.0	F3G1.0	F4G1.0
Cable length (m)***	3, 10, 20, 30	3, 10, 20, 30	3, 10, 20, 30	10, 20, 30	10, 20, 30	10, 20, 30
Weight (kg)	24.0	24.0	20.0	15.2	18.2	21.2

** MF 154-504 and 804: internal threaded (154-334 with 1½" to 1¼" adaptor; MF VO with STORZ-C hose coupling on elbow).
MF 565 W and 665 D: flange.
** P₁ = Power taken from mains. P₂ = Power at motor shaft
*** 3 m only with KS pump. Not available on VO; according to VDE regulations submersible pumps for use externally must have a fixed cable connection with a length of at least 10 m. Regulations vary by country.

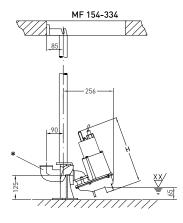
Performance Curves



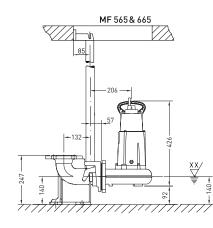
H = Total Head; Q = Discharge Volume. Curves to ISO 9906. N.B. please use the ABSEL program to validate pump selection.



Dimensions (mm)

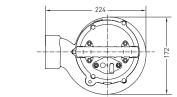






340

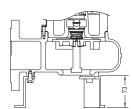
MF - V0



MF 354-804

220

nn

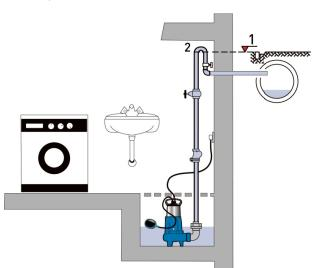


MF	Н
154	333
324 & 334	350
354 & 404	400
504	425
804	450
354- VO	405
504- VO	430
804- VO	455

MF 565 and 665 with support legs

Installation

Attention to the backwash level is of vital importance for effective dewatering. All outflow points located below the backwash level must be protected against back flow according to standard EN 12056.




Backwash level
Backwash loop with base above the backwash level

EasyFit cable connector

* Elbow to be supplied by customer.

Plug-in cable connection for simple replacement of damaged cable without disassembling the pump.





	Description	Size	Part no.	MF
Else d				
Fixed Installation	Pedestal (EN-GJL-250) vertical discharge, without bend	G 1¼"/G 2"	62325012	154-334
IIIStatlation		G 1¼"/G 2"		324 & 334
	horizontal discharge, without bend		62325001	
	horizontal discharge, without bend 90º cast bend	G 2"/G 2"	62320560	354-804
		DN 65	62320673	565 & 665
	Bracket Kit vertical discharge	G 1¼"/G 2"	62325014	154-334
	Guide Rail (galvanized steel)	1¼" x 1 m	31380007	154-804
		1¼" x 2 m	31380008	154-804
		1¼" x 3 m	31380009	154-804
		1¼" x 4 m	31380010	154-804
		1¼" x 5 m	31380011	154-804
	Chain Kit (galvanized steel)	3 m	61265065	154-804
	including shackle	4 m	61265093	154-804
	including shackle	6 m	61265069	154-804
		7 m	61265096	154-804
	Chain Kit (stainless steel)	3 m	61265081	154-804
	including shackle	4 m	61265099	154-804
		6 m	61265085	154-804
		7 m	61265102	154-804
Transportable	Coupling Spanners (two required)	A-B-C	15010020	VO
	Support Legs Kit		61405015	565 & 665
Electrical	Plug-in Alarm Kit	with KS float switch	16025001	154-804
(fixed installation)	Acoustic alarm with signalling unit for	with NSM05 "broken finger"	16025003	134-004
(IIXed Instattation)				
	connection to 230 V (Schuko) socket. Acous-	with humidistat	16025004	
	tic alarm signal, potential-free NO (Nor-			
	mally Opened) contact (I max 12 A / V max 250 V). Optional rechargeable accumulators			
	for mains-independent alarm signal.			
	NC-AKKU		12820018	154-804
	9 V rechargeable battery for mains-independent alarm			
	Control Panel Type ABS CP			
	for duplex pumping stations in corrosion-			
	resistant plastic housing with automatic			
	change of the operating sequence, acoustic			
	alarm and potential-free fault signal plus			
	float switches.			
	Contact Sulzer for details.			
(
(transportable)	Automatic Level Control			
	with socket into which pump can be plugged	Single phase: KS-Z 10	00830423	VO 354, 504, 804
	without the need to do any wiring (for DIN	Three phase (up to 16 A)	00830257	VO 354, 504, 804
	plugs only)			
		0.11/"	(1/05000	15/ 00/
General	Non-return Valve (synthetic) flap valve with internal thread	G 1¼" G 1½" / G 2"	61405030 61405032	154-334 154-804
	hap valve with internat tilleau	0 1/2 / 0 2	01400002	104 004
	Non-return Valve (EN-GJL-250)	G 11/4"	61400525	154-334
	ball valve with internal thread	G 1½"	61400526	154-334
	ball valve with HileHial thiedd	G 172 G 2"	61400528	354-804
			01400077	004-004
				565 8. 445
		G 2½"	61400543	565 & 665
	Gate Valve (brass)	G 21/2"	61400543	
	Gate Valve (brass)	G 2½" G 1¼"	61400543 14040005	154-334
	Gate Valve (brass) with internal thread	G 21/2"	61400543	



